

E9W602-

base number

Temperature Options

1.To build a product code in our configurator select the specify button on the base model # product page

2. To build a manual product code on this datasheet choose from the options listed below in blue font and add the suffix to the base model #

GENERAL

Series: One 2.0 Brand: Platek Division: Exterior Mounting Type: Surface Mounting Location: Wall

Subcategory: Wall Effect **PHYSICAL** Shape: Cube Length (mm): 150 Length (in): $5\frac{7}{8}$ Height (mm): 150 Depth (mm): 150 Height (in): $5\frac{7}{8}$ Depth (in): $5\frac{7}{8}$ Light Distribution: Direct Weight (kg): 3.3 Weight (lbs): 7.3 Screws: No visible screws Diffuser: Clear tempered glass / Diffused Sandblasted Glass

Fixture Finish: BLK / WHI / GRY / COR / ANT / BRZ

Fixture Material: Aluminum Die Cast

ELECTRICAL

Lamp Type: LED Input Wattage (W): 17 / 9 / 25 Total Output Wattage (W): 15 / 8 / 23 Dimming: Non-Dimming / Phase Dimming (120vac Only) Driver Included: Yes Driver Location: Integrated Driver Type: Constant Current - Universal Driver Class: Class 2 Input Voltage (V): 120 - 277 Constant Current (MA): 1050 / 700 / 1050

Upon Request: Remote: 0-10Vdc dimming

Color Temperature (°K): 3000 / 4000

Max. Delivered Lumen (lm): 1055/1100 - 1420/1475 / 115/120 / 1170/1215 Nominal Lumen (lm): 1670/1735 / 135/140 / 1805/1875 CRI: >80 CRI Lamp Life (hrs): 60000

OPTICAL


Optic°: 1 Opening

RATINGS AND CERTIFICATIONS

Certified By: Certified for North American Standards IP rating: IP65 IK Rating: IK07 Bug Rating: B1 U0 G0 Upon Request: Higher Maximum Ambient Temperature

| PROJECT | |
|-----------|--|
| ТҮРЕ | |
| SPECIFIER | |
| YTITMAUQ | |
| DATE | |



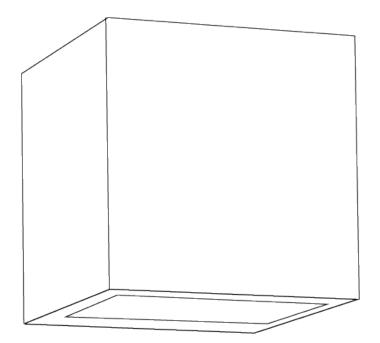






E9W602-

| PROJECT | |
|-----------|---|
| ТҮРЕ | _ |
| SPECIFIER | _ |
| QUANTITY | _ |
| DATE | _ |







E9W604-

base number

Temperature Options

1.To build a product code in our configurator select the specify button on the base model # product page

2. To build a manual product code on this datasheet choose from the options listed below in blue font and add the suffix to the base model #

GENERAL

| Series: One 2.0 | |
|--------------------------|--|
| Brand: Platek | |
| Division: Exterior | |
| Mounting Type: Surface | |
| Mounting Location: Wall | |
| Subcategory: Wall Effect | |

| mounting Education Trait |
|---|
| Subcategory: Wall Effect |
| PHYSICAL |
| Shape: Cube |
| Length (mm): 150 |
| Length (in): 5 $\frac{7}{8}$ |
| Height (mm): 150 |
| Depth (mm): 150 |
| Height (in): $5\frac{7}{8}$ |
| Depth (in): $5\frac{7}{8}$ |
| Light Distribution: Direct |
| Weight (kg): 3.3 |
| Weight (lbs): 7.3 |
| Screws: No visible screws |
| Diffuser: Clear tempered glass |
| Fixture Finish: BLK / WHI / GRY / COR / ANT / BRZ |
| |

ELECTRICAL

Fixture Material: Aluminum Die Cast

| Lamp Type: LED |
|--|
| Input Wattage (W): 9 |
| Total Output Wattage (W): 8 |
| Dimming: Non-Dimming / Phase Dimming (120vac Only) |
| Driver Included: Yes |
| Driver Location: Integrated |
| Driver Type: Constant Current - Universal |
| Driver Class: Class 2 |
| Input Voltage (V): 120 - 277 |
| Constant Current (MA): 700 |
| |

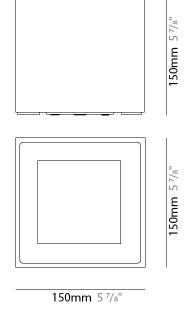
| LED |
|--|
| Color Temperature (°K): 2700 / 3000 / 4000 |
| Max. Delivered Lumen (lm): 115 - 120 |
| Nominal Lumen (lm): 135 -140 |
| CRI: >80 CRI |
| Lamp Life (hrs): 60000 |
| OPTICAL |

| RATINGS AND CERTIFICATIONS | |
|----------------------------|--|
| Beam Angle: 2 | |
| Optic°: 1 Opening | |
| 01 110/12 | |

| Certified By: Certified for North American Standards |
|--|
| IP rating: IP65 |
| IK Rating: IK07 |
| Bug Rating: B0 U0 G0 |
| Upon Request: Higher Maximum Ambient Temperature |

| PROJECT | |
|-----------|--|
| ТҮРЕ | |
| SPECIFIER | |
| QUANTITY | |
| DATE | |
| DATE | |



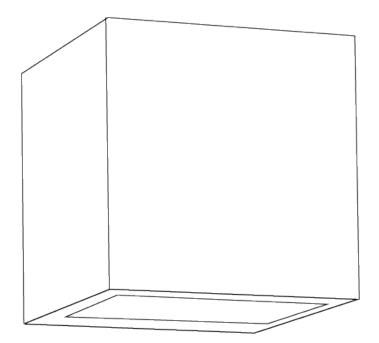






E9W604-

| ROJECT | |
|----------|--|
| YPE | |
| PECIFIER | |
| UANTITY | |
| ATE | |







E9W607-

base number

Temperature Options

1.To build a product code in our configurator select the specify button on the base model # product page

2. To build a manual product code on this datasheet choose from the options listed below in blue font and add the suffix to the base model #

GENERAL

| Series: One 2.0 |
|--------------------------|
| Brand: Platek |
| Division: Exterior |
| Mounting Type: Surface |
| Mounting Location: Wall |
| Subcategory: Wall Effect |

| Subcategory: Wall Effect |
|---|
| PHYSICAL |
| Shape: Cube |
| Length (mm): 150 |
| Length (in): 5 1/8 |
| Height (mm): 150 |
| Depth (mm): 150 |
| Height (in): 5 1/8 |
| Depth (in): 5 $\frac{7}{8}$ |
| Light Distribution: Direct |
| Weight (kg): 3.3 |
| Weight (lbs): 7.3 |
| Screws: No visible screws |
| Diffuser: Clear tempered glass |
| Fixture Finish: BLK / WHI / GRY / COR / ANT / BRZ |

ELECTRICAL

Fixture Material: Aluminum Die Cast

| Lamp Type: LED |
|--|
| Input Wattage (W): 25 |
| Dimming: Non-Dimming / Phase Dimming (120vac Only) |
| Driver Included: Yes |
| Driver Location: Integrated |
| Driver Type: Constant Current - Universal |
| Driver Class: Class 2 |
| Input Voltage (V): 120 - 277 |
| Constant Current (MA): 700 |

LED

Color Temperature (°K): 2700 / 3000 / 4000

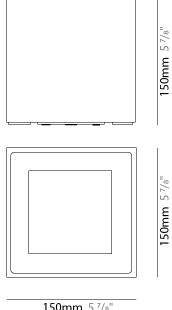
| Max. Delivered Lumen (lm): 1170 - 1215 | |
|--|--|
| Nominal Lumen (lm): 1805 - 1875 | |
| CRI: >80 CRI | |
| Lamp Life (hrs): 60000 | |

Bug Rating: B1 U3 G0

| OPTICAL |
|--|
| Optic°: 1 Opening |
| Beam Angle: 2 / 50 |
| RATINGS AND CERTIFICATIONS |
| Certified By: Certified for North American Standards |
| IP rating: IP65 |
| IK Rating: IK07 |
| |











Upon Request: Higher Maximum Ambient Temperature



E9W607-

| ROJECT | |
|----------|--|
| YPE | |
| PECIFIER | |
| UANTITY | |
| ATE | |







ONE 2.0

Fixture Finish













Digital: Not all screens are calibrated the same, and therefore, colors will appear differently between screens. **Physical:** When texture is involved, there will be variations in color, character and tone within a product series and between product families.





ONE 2.0

LEGEND

| | floor-mounted | ¥ | pivotable | * | special LED (upon request) RGB, RGBW, tunable, gold+, meat+, art+, fashion+ |
|---------------|--|----------|--|--------------|--|
| Ť | wall and ceiling: recessed and surface mounted | <u>`</u> | rotating | | warm dim / natural dimming LED |
| | | V | | | 0 |
| 1 | ceiling-mounted and wall-mounted | Œ | illuminate tilted | 0 | rechargeable battery powered |
| \rightarrow | wall-mounted | Y | color of suspension cable | 71400 | fixture with natural vivid LED (upon request) |
| Y | omni-directional light distribution | ↓ | length of suspension cable | CRI | color rendering index |
| À | direct light distribution | Δ | reflector degree selection | (°K) | color temperature |
| X | direct/indirect light distribution | s s | super spot | LM | lumen (luminous flux) |
| Y | indirect light distribution | * | lens | ₩) | efficacy (lumens per watt) |
| | asymmetric light distribution | 8 | lens pack | UGR | Unified Glare Rating (UGR) range from 5-40 |
| X | aura light distribution | 0 | shine ring | * | marine grade (AISI 316 stainless steel) |
| R | round wall or ceiling cut-out | 0 | integrated shine ring with diffuser | 30 | walk on |
| \Box | square wall or ceiling cut-out | | free individual colors 01-29 | 9 | drive on |
| 4 | the supplied jig specifies the cutout dimensions | C | individual colors: 00 (free of charge), 01-25 (extra charge) | OSC | Dark Sky Compliance |
| d ** | minimum distance (meters) lamp - object | ♦ | luminaire part to be colored (F1) | Ġ | Americans with Disabilities Act (less than 4" off the wall located between 27"-84" from floor) |
| $\hat{\pm}$ | recessed depth | | luminaire part to be colored (F2) | | lamp protected against explosion |
| <u></u> | ceiling thickness in mm | | luminaire part to be colored (F3) | | blown glass using traditional methods by master glass blower |
| 1 | ceiling thickness selection | | luminaire part to be colored (F4) | ♦ ® | acoustic material |
| | dimmable DP (phase), DV (0-10V), DD (dali), DS (step-dim) | • | luminaire part to be colored (F5) | | protection class I, protection insulation |
| C.S. | included or excluded LED driver/transformer/ control gear | | color of 3-circuit adaptor | | protection class II, protection insulation |
| 8 | separately switchable | \odot | indirect diffuser | . @ | ETL Certified to UL and CSA Standards |
| • | sensor | 0 | direct diffuser | . (A) | UL Certified to UL and CSA Standards |
| | remote control | 0 | ball-proof (upon request) | (II) | CSA Certified to UL and CSA Standards |
| 9 | available upon request | 9 | accessory | \mathbf{Z} | Certified for North American Standards |

IP RATING

| IP20 | protected against ingress of solid bodies greater than 12.5mm (finger) |
|------|---|
| IP33 | protected against ingress of solid bodies greater than 2.5mm protected against sprays of water up to 60 degrees from the vertical (rain) |
| IP40 | protected against ingress of solid bodies greater than 1mm (wire) no protection against the ingress of moisture |
| IP43 | protected against ingress of solid bodies greater than 1mm (wire) protected against sprays of water up to 60 degrees from the vertical (rain) |
| IP44 | protected against ingress of solid bodies greater than 1mm (wire) protected against water splashed from all directions |
| IP54 | protected against limited ingress of dust (wet rooms/covered outdoor areas) protected against water splashed from all directions |
| IP65 | protected against ingress of dust protected against jets of water |
| IP66 | protected against ingress of dust protected against powerful jets of water or heavy seas |
| IP67 | protected against ingress of dust protected against immersion of water between 15cm - 1m for 30 minutes |
| IP68 | protected against ingress of dust protected against immersion of water under pressure for long periods |

IK RATING

above the surface)

| IK02 | protected against 0.2 joules impact (equivalent to 0.25kg mass dropped from 80mm above the surface) |
|------|---|
| ІКОЗ | protected against 0.35 joules impact (equivalent to 0.25kg mass dropped from 140mm above the surface) |
| IK04 | protected against 0.5 joules impact (equivalent to 0.25kg mass dropped from 200mm above the surface) |
| IK05 | protected against 0.7 joules impact (equivalent to 0.25kg mass dropped from 280mm above the surface) |
| 1K06 | protected against 1 joules impact (equivalent to 0.25kg mass dropped from 400mm above the surface) |
| IK07 | protected against 2 joules impact (equivalent to 0.5kg mass dropped from 400mm above the surface) $$ |
| IKOB | protected against 5 joules impact (equivalent to 1.7kg mass dropped from 300mm above the surface) |
| IK09 | protected against 10 joules impact (equivalent to 5.0kg mass dropped from 200mm above the surface) |

protected against 20 joules impact (equivalent to 5.0kg mass dropped from 400mm above the surface)

protected against 0.14 joules impact (equivalent to 0.25kg mass dropped from 56mm